

# SONG BOK H

# XMAS 1

Madison Area Ukulele Initiative www.MAUImadison.com

# MAUI 2019 CHRISTMAS UKULELE SONGBOOK

www.MAUImadison.com



Version: 191128

The song sheets in this book are provided free for personal, non-commercial, research, and educational purposes only. They represent our own interpretation of the songs, not the performance of any particular artist, band, or version.

# TABLE OF CONTENTS (LINKED)

# **I**Ⅲ Easy

## **■** Intermediate

## III Challenging

III A Marshmallow World 3	<b>I</b> Ⅲ Joy To The World	23
III Auld Lang Syne4	<b>II</b> □ Let it Snow	24
🔟 Away in a Manger5	IIII Little Drummer Boy	25
III Blue Christmas6	■ Mele Kalikimaka	26
III Christmas Don't Be Late7	■ Oh Holy Night	27
III Christmas for Cowboys8	■ Rudolph The Red-Nosed Reindeer	28
Deck the Halls9	IIII Run Run Rudolph	29
III Feliz Navidad10	■ Santa Baby	30
III Frosty the Snowman11	■ Santa Claus Is Coming to Town	3 <i>°</i>
III Good King Wenceslas12	IIII Silent Night	32
IIII Go Tell It On The Mountain13	IIII Silent Night All Day Long	33
IIII Here Comes Santa Claus14	■ Silver Bells	34
M Holly Jolly Christmas15	<b>Ⅲ</b> Sleigh Ride	35
Home for the Holidays16	■ Song for a Winter's Night	36
🔟 In the Bleak Midwinter17	IIII Suzy Snowflake	
III I Saw Three Ships18	lacktriangle Up on the Housetop	38
III It's Beginning To Look A Lot19	<b>■</b> We Three Kings	
IIII I Want a Hippo for Christmas20	■ We Wish You a Merry Christmas	
III Jingle Bell Rock21	■ White Christmas	4
III Jingle Bells Hawaiian Style22	<b>■</b> Winter Wonderland	42



40

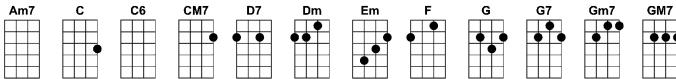
41

# **III** A Marshmallow World

Page 3



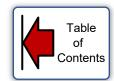
171102 2 Beat Chords DeRose/Sigman



01 [C][CM7][C6][CM7] [C][CM7][C6][CM7]...lt's a 02 [C] marshmallow [CM7] world in the [C6] winter [CM7]...when the 03 [C] snow comes to [CM7] cover the [G7] ground []...It's the 04 [Dm] time for [G] play It's a [C] whipped cream [Am7] day...l 05 [D7] wait for it the [] whole year [Dm] round [G7]...Those are 06 07 [C] marshmallow [CM7] clouds being [C6] friendly [CM7]...in the 80 [C] arms of the [CM7] evergreen [G7] trees []...and the 09 [Dm] sun is [G] red like a [C] pumpkin [Am7] head...It's [D7] shining so your [G7] nose won't [C] freeze []...The 10 11 12 [Gm7] world is your [C7] snowball [F] See how it [Dm] grows 13 [Gm7] That's how it [C7] goes when- [F] ever it [] snows...The [Am7] world is your [D7] snowball [GM7] just for a [Em] song...Get 14 15 [Am7] out and [D7] roll it a- [G] long [G7]...It's a 16 17 [C] yum yummy [CM7] world made for [C6] sweethearts [CM7]...Take a [C] walk with your [CM7] favorite [G7] girl []...It's a 18 19 [Dm] sugar [G] date What if [C] Spring is [Am7] late...In 20 [D7] winter it's a [G7] marshmallow [C] world [] 21 22 Whistle next 4 lines instead of singing ... It's a 23 [C] marshmallow [CM7] world in the [C6] winter [CM7]...when the 24 [C] snow comes to [CM7] cover the [G7] ground []...It's the 25 [Dm] time for [G] play it's a [C] whipped cream [Am7] day...l 26 [D7] wait for it the [] whole year [Dm] round [G7]...Those are 27 28 [C] marshmallow [CM7] clouds being [C6] friendly [CM7]...in the 29 [C] arms of the [CM7] evergreen [G7] trees []...and the 30 [Dm] sun is [G] red like a [C] pumpkin [Am7] head...It's [D7] shining so your [G7] nose won't [C] freeze []...The 31 32 33 [Gm7] world is your [C7] snowball [F] See how it [Dm] grows [Gm7] That's how it [C7] goes when- [F] ever it [] snows...The 34 35 [Am7] world is your [D7] snowball [GM7] just for a [Em] song...Get 36 [Am7] out and [D7] roll it a- [G] long [G7]...It's a 37 38 [C] yum yummy [CM7] world made for [C6] sweethearts [CM7]...Take a 39 [C] walk with your [CM7] favorite [G7] girl []...It's a

[Dm] sugar [G] date what if [C] Spring is [Am7] late...In

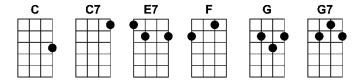
Slow [D7] Winter [] it's a [G7] marsh-[] mallow [C] world [CM7][C6][CM7][C]<sup>SS</sup>

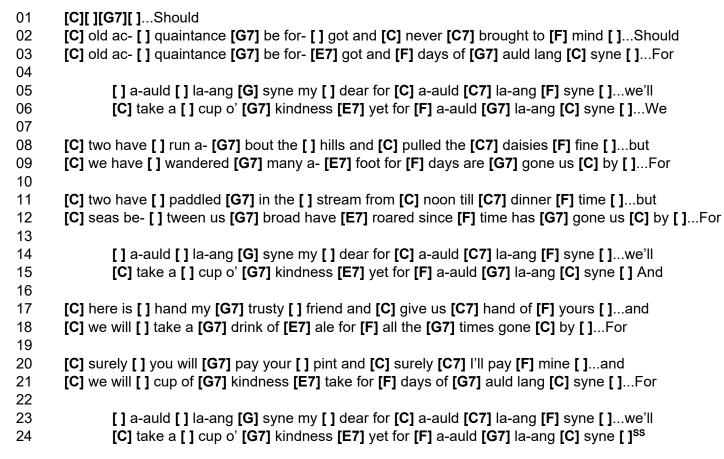



# **■** Auld Lang Syne



181124 2 Beat Chords Robert Burns







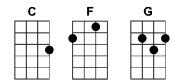
24

#### Page 5

# ■ Away in a Manger

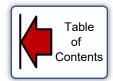


171102 3 Beat Chords Murray



```
01
       [C][]...A-
02
       [] way in a [] manger no [F] crib for His [C] bed...the
03
       [G7] little Lord [] Jesus laid [F] down His sweet [C] head...The
       [] stars in the [] sky-y looked [F] down where He [C] lay...the
04
05
       [G7] little Lord [C] Jesus a- [G7] sleep on the [C] hay
06
       [F][G7][C][]...The
07
80
       [] cattle are [] lowing the [F] poor baby [C] wakes...but
09
       [G7] little Lord [] Jesus no [F] crying He [C] makes...l
10
       [] love thee Lord [] Jesus look [F] down from the [C] sky...and
11
       [G7] stay by my [C] cradle 'til [G7] morning is [C] nigh
12
       [F][G7][C][]...Mmm
13
14
       Hum next 5 lines
15
       [ ][ ][F][C]
       [G7][][F][C]
16
17
       [ ][ ][F][C]
18
       [G7][C][G7][C]
19
       [F][G7][C][]...Be
20
21
       [] near me Lord [] Jesus I [F] ask thee to [C] stay...close
22
       [G7] by me for- [] ever and [F] love me I [C] pray...Bless
23
       [] all the dear [] children in [F] thy tender [C] care...and
```

[G7] fit us for [C] heaven to [G7] live with thee [C] there []ss

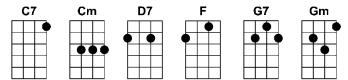


# Page 6

# **■** Blue Christmas



191128 4 Beat Chords Hayes/Johnson



01	[F][ ]I'll have a
02	[] blue [] Christmaswith- [C7] out you []I'll be so
03	[Gm] bluejust [C7] thinkinga- [F] bout you []Deco-
04	[Cm] rations of [D7] redon a [Gm] green Christmas [] tree
05	[G7] Won't be the [] same dearif [C7] you're not here with [] ss me And the when those
06	
07	[F] blue [ ] snowflakesstart [C] falling [ ]That's when those
80	[C7] blue [ ] memoriesstart [F] calling [ ]You'll be
09	[Cm] doing all- [D7] rightwith your [Gm] Christmas of [G7] whiteBut
10	[C7] I'll have a [ ] blueblue blue blue [F] Christmas [ ] <sup>ss</sup>
11	
12	[][][C7][] [Gm][C7][F][]You'll be
13	[Cm] doing all- [D7] rightwith your [Gm] Christmas of [G7] whiteBut
14	[C7] I'll have a [ ] blueblue blue blue [F] Christmas [ ]¹ [C7]¹ [F] <sup>ss</sup>

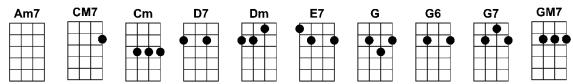


# **■** Christmas Don't Be Late


Page 7



181124 3 Beat Chords Ross Bagdasarian Sr.



<ul> <li>[G] Chri-istmas [G6] Chri-istmas [GM7] ti-ime is [G6] nea-ear</li> <li>[GM7] Ti-ime for [G6] to-oys and [GM7] ti-ime for [G6] chee-eer</li> </ul>	
03 [GM7] Ti-ime for [G6] to-oys and [GM7] ti-ime for [G6] chee-eer	
04 [Am7] We-e've been [D7] goo-ood but [Am7] we-e can't [D7] la-ast	
05 [Am7] Hu-urry [D7] Chri-istmas [G] Hu-urry [G6] fa-ast	
06	
07 [G] Wa-ant a [G6] pla-ane that [G] loo-oops the [G6] loo-oop	)
08 <b>[G7]</b> Me-e I <b>[ ]</b> wa-ant a <b>[CM7]</b> hu-ula- <b>[Am7]</b> hoo-oop	
09 [CM7] We-e can [Cm] ha-ardly [G] sta-and the [E7] wa-ait P	lease
10 [Am7] Chri-istmas [D7] do-on't be [G] la-ate []	
11	
12 [G][G6][GM7][G6] [G][GM7][G6]	
13	
14 <b>[G]</b> Chri-istmas <b>[G6]</b> Chri-istmas <b>[GM7]</b> ti-ime is <b>[G6]</b> nea-ear	
15 <b>[GM7]</b> Ti-ime for <b>[G6]</b> to-oys and <b>[GM7]</b> ti-ime for <b>[G6]</b> chee-eer	
16 [Am7] We-e've been [D7] goo-ood but [Am7] we-e can't [D7] la-ast	
17 [Am7] Hu-urry [D7] Chri-istmas [G] Hu-urry [G6] fa-ast	
18	
19 [G] Wa-ant a [G6] pla-ane that [G] loo-oops the [G6] loo-oop	)
20 <b>[G7]</b> Me-e I <b>[ ]</b> wa-ant a <b>[CM7]</b> hu-ula- <b>[Am7]</b> hoo-oop	
21 [CM7] We-e can [Cm] ha-ardly [G] sta-and the [E7] wa-ait P	lease
22 [Am7] Chri-istmas [D7] do-on't be [G] la-ate []	
23 [Am7][D7][G][ ] <sup>SS</sup>	



# ■ Christmas for Cowboys



181124 3 Beat Chords Steve Weisberg

Am				С			F		(	G7	,		
								•			•		
•													Ì

01	[F][C][G7][Am] [F][C][G7][C]
02	[F] Tall i-in the [C] saddl-le we [G7] spend Christmas [Am] Da-ay
03	[F] drivi-ing the [C] cattle-e over [G7] snow covered [C] pla-ains
04	[F] All o-of the [C] good gi-ifts [G7] give-en to- [Am] da-ay
05	[F] Ours i-is the [C] sky-y and the [G7] wide open [C] pla-ains
06	[1] control and [2] only your and [2] man appending production
07	[F][C][G7][C]
08	
09	[F] Back i-in the [C] citi-ies they [G7] have different [Am] wa-ays
10	[F] footba-all and [C] eggno-og and [G7] Christma-as par- [C] a-ades
11	[F] I'll ta-ake the [C] blanke-et [G7] I'll ta-ake the [Am] re-eins It's
12	[F] Christma-as for [C] cowbo-oys and [G7] wide o-open [C] pla-ains
13	
14	[F][C][G7][Am] [F][C][G7][C]A
15	
16	[F] campfi-ire for [C] wa-armth as we [G7] stop fo-or the [Am] ni-ight The
17	[F] stars o-over- [C] he-ead are [G7] Christmas tree [C] li-ights The
18	[F] wind si-ings a [C] hy-ymn as we [G7] bow do-own to [C] pra-y It's
19	[F] Christma-as for [C] cowbo-oys and [G7] wide open [C] pla-ains
20	
21	[F][C][G7][C]
22	
23	[F] Tall i-in the [C] saddl-le we [G7] spend Christmas [Am] Da-ay
24	[F] drivi-ing the [C] cattl-le over [G7] snow covered [C] pla-ains
25	[F] So ma-any [C] gi-ifts have been [G7] ope-ened to- [Am] da-ay
26	[F] Ours i-is the [C] sky-y and the [G7] wide open [C] ra-ange It's
27	[F] Christma-as for [C] cowbo-oys and [G7] wide open [C] pla-ains
28	

[F][C][G7][Am] [F][C][G7][C]<sup>SS</sup>

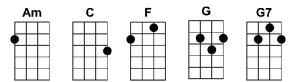
29



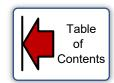
## Deck the Halls



181124 2 Beat Chords Hughes/Oliphant



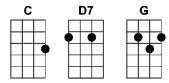
```
01
        [F][C][G7][C]
02
        [] De-eck the [] halls with [] boughs of [] holly
03
        [G] Fa la la la [C] la...la [G7] la la [C] la-a
04
        [] 'Ti-is the [] season [] to be [] jolly
        [G] Fa la la la [C] la-a la [G7] la la [C] la-a
05
06
07
                [G7] Do-on we [] now our [C] ga-ay ap- [] parel
80
               [] Fa la la [Am] la la la [G] la la [G7] la-a
09
               [C] Tro-oll the [] ancient [] yule tide [] carol
               [F] Fa la la la [C] la-a la [G7] la la [C] la-a [F][C][G7][C]
10
11
12
        [] See-ee the [] blazing [] yule be- [] fore us
13
        [G] Fa la la la [C] la...la [G7] la la [C] la-a
14
        [] Stri-ike the [] harp and [] join the [] chorus
15
        [G] Fa la la la [C] la-a la [G7] la la [C] la-a
16
                [G7] Fo-ollow [] me in [C] me-erry [] measure
17
18
               [] Fa la la [Am] la la la [G] la la [G7] la-a
19
               [C] whi-ile I [] tell of [] yule tide [] treasure
20
               [F] Fa la la la [C] la-a la [G7] la la [C] la-a [F][C][G7][C]
21
22
        [] Fa-ast a- [] way the [] old year [] passes
23
        [G] Fa la la la [C] la...la [G7] la la [C] la-a
24
        [] Hai-ail the [] new ye [] lads and [] lasses
25
        [G] Fa la la la [C] la-a la [G7] la la [C] la-a
26
27
                [G7] Si-ing we [] joyous [C] a-all to-[] gether
28
               [] Fa la la [Am] la la la [G] la la [G7] la-a
29
               [C] he-edless [] of the [] wind and [] weather
30
               [F] Fa la la la [C] la...la [G7] la la [C] la-a
                Slowly [F] Fa la la la [C] la-a la [G7] la la [C] Resgueado la
31
```




# **I** Feliz Navidad



171102 4 Beat Chords Jose' Feliciano



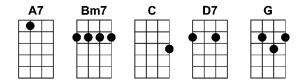
01 02 03 04	[C][D7][G][ ] [C][D7][G][ ] <sup>ss</sup> Feliz Navi- [C] da-ad [D7]Feliz Navi- [G] da-ad [ ]Feliz Navi- [C] da-ad Prospero [D7] año y Felici [G] da-ad [ ] <sup>ss</sup> I wanna wish you a
05 06 07 08	[C] Merry Christmas [D7]I wanna wish you a [G] Merry Christmas []I wanna wish you a [C] Merry Christmas from the [D7] bottom of my [G] hea-eart [] <sup>SS</sup> Feliz Navi-
09 10 11 12	[C] da-ad [D7]Feliz Navi- [G] da-ad [ ]Feliz Navi- [C] da-ad Prospero [D7] año y Felici [G] da-ad [ ] <sup>ss</sup> I wanna wish you a
13 14 15 16 17	[C] Merry Christmas [D7]with lots of presents that [G] make you happy []I wanna wish you a [C] Merry Christmas from the [D7] bottom of my [G] hea-eart [] <sup>SS</sup> Feliz Navi-
17 18 19 20	[C] da-ad [D7]Feliz Navi- [G] da-ad [ ]Feliz Navi- [C] da-ad Prospero [D7] año y Felici [G] da-ad [ ] <sup>ss</sup> I wanna wish you a
21 22 23 24 25	<ul> <li>[C] Merry Christmas [D7]with mistletoe and</li> <li>[G] lots of chee-eer []With lots of laughter through-</li> <li>[C] out the years from the [D7] bottom of my</li> <li>[G] hea-eart []<sup>ss</sup>Feliz Navi-</li> </ul>
26 27 28	[C] da-ad [D7]Feliz Navi- [G] da-ad [ ]Feliz Navi- [C] da-ad Prospero [D7] año y Felici [G] da-ad [ ] <sup>ss</sup> I wanna wish you a
29 30 31 32 33	[C] Merry Christmas [D7]I wanna wish you a [G] Merry Christmas []I wanna wish you a [C] Merry Christmas from the [D7] bottom of my [G] hea-eart [] <sup>ss</sup> Feliz Navi-
34 35 36	[C] da-ad [D7]Feliz Navi- [G] da-ad [ ]Feliz Navi- [C] da-ad Prospero [D7] año y Felici [G] da-ad [ ] <sup>ss</sup> Feliz Navi-
37 38	[C] da-ad [D7]Feliz Navi- [G] da-ad []Feliz Navi- [C] da-ad Prospero [D7] año y Felici [G] da-d [] <sup>1</sup> [] <sup>ChaChaCha</sup>

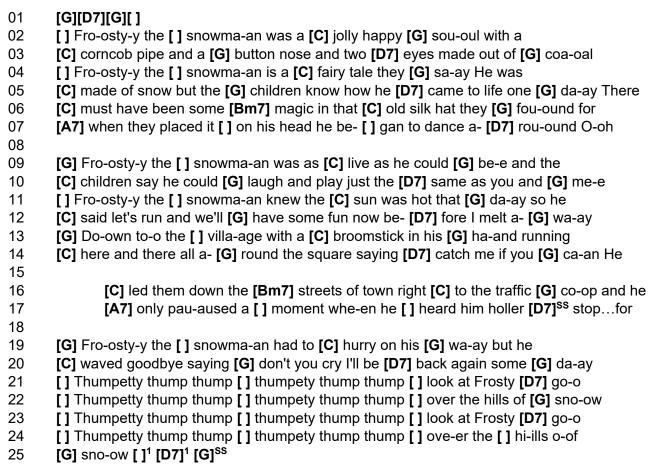


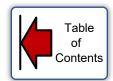
# **I**Ⅲ Frosty the Snowman



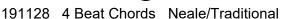
171102 4 Beat Chords Nelson/Rollins



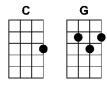




# Good King Wenceslas







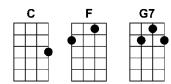


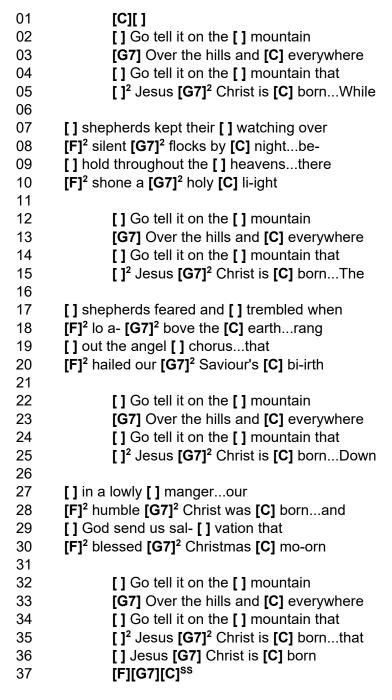


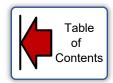
# ■ Go Tell It On The Mountain



181124 4 Beat Chords Traditional Spiritual





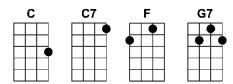


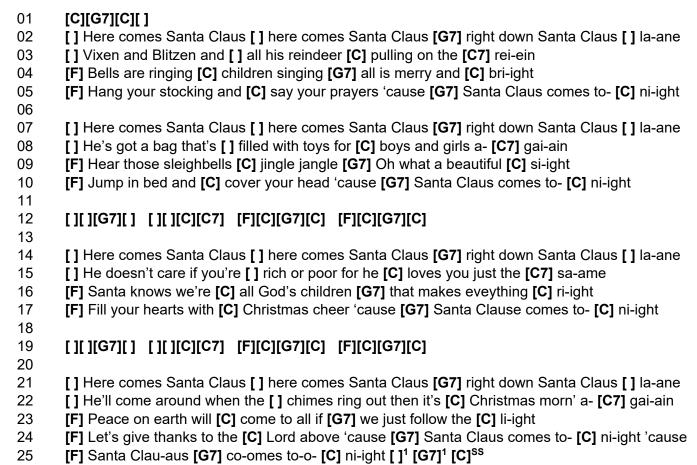
# **I** Here Comes Santa Claus


Page 14



171102 4 Beat Chords Autry/Haldeman



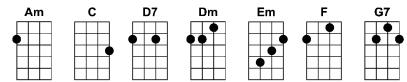


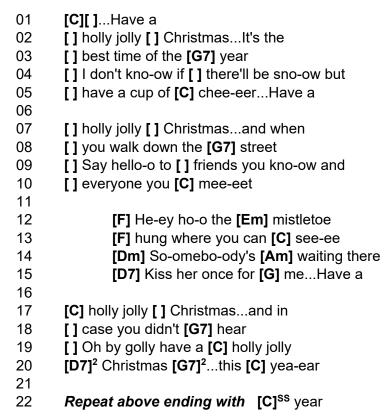


# IIII Holly Jolly Christmas



191128 4 Beat Chords Johnny Marks





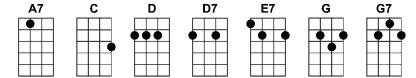


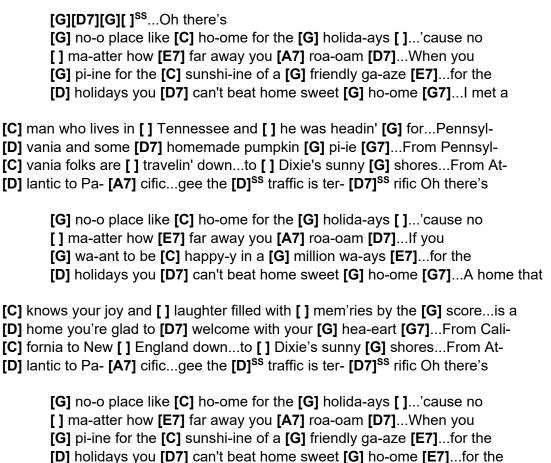
#### Page 16

# **■** Home for the Holidays




181124 4 Beat Chords Allen/Stillman





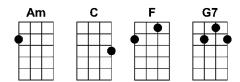
[D] holidays you [D7] ca-an't bea-eat [] ho-ome [] swee-eet [G] ho-o- [] ss

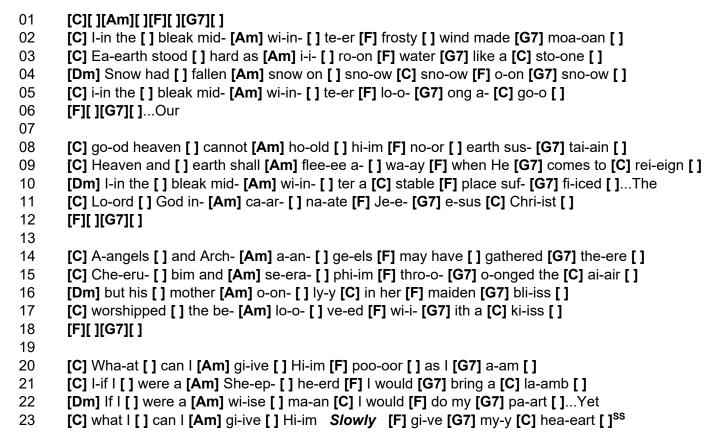



## III In the Bleak Midwinter



181124 2 Beat Chords Holst/Rosetti



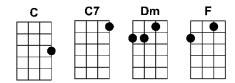




# ■ I Saw Three Ships



191128 2 Beat Chords Traditional





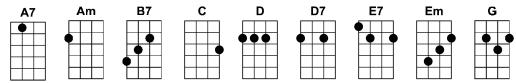
# Table of Contents

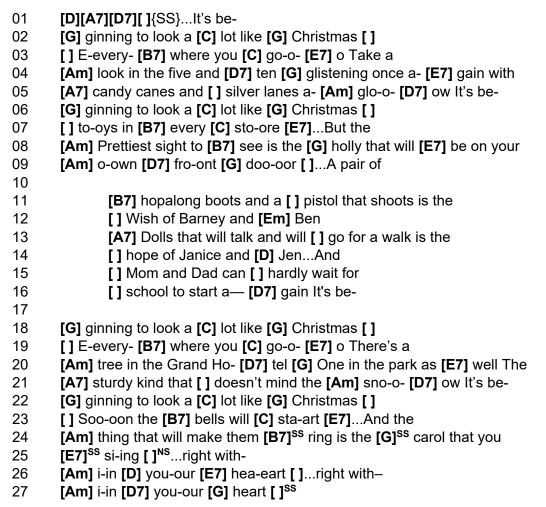
#### Page 19

# **Ⅲ** It's Beginning To Look A Lot...



191128 42 Beat Chords Meredith Willson





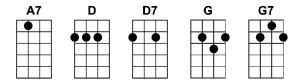




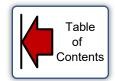
# ■ I Want a Hippo for Christmas



181124 4 Beat Chords John Rox



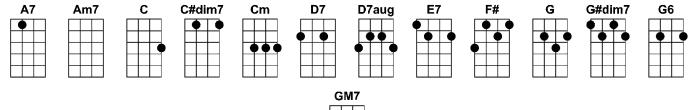
01	[G][ ]l
02	[] want a hippopotamus for [] Christma-as
03	[ ] Only a hippopotamus will [D7] doI
04	[] don't want a dollno [] dinky Tinker Toyl
05	[A7] want a hippopotamus to [D7] play with and enjoyI
06	
07	[G] want a hippopotamus for [ ] ChristmasI
80	[] don't think Santa Claus will mind do [D7] youHe
09	[] won't have to useour [] dirty chimney flue Just
10	[A7] bring him through the front door that's the [D7] easy thing to do I can
11	
12	[G7] see me now on [C] Christmas morning
13	[G7] creeping down the [C] stairs Oh what
14	[D7] joy and what surprise when I [G] open up my eyes to see a
15	[A7] hippo hero [D7] standing thereI
16	
17	[G] want a hippopotamus for [ ] Christma-as
18	[] Only a hippopotamus will [D7] do-o
19	[] No crocodiles no [] rhinoceroses
20	[A7] I only li-ike [D7] hippopotamusesI
21	
22	[G] want a hippopotamus for [ ] Christma-as
23	[ ] Only a hippopotamus will [D7] do-o
24	[] Mom says the hippowould [] eat me up but the-en
25	[A7] teacher says a hippo is a [D7] vegetarianl
26	FOIt a bissue and to see F.1 Obsistes a see
27	[G] want a hippopotamus for [ ] Christma-as
28	[] Only a hippopotamus will [D7] doThere's
29	[] lots of room for himin [] our two-car garagel'd
30 31	[A7] feed him there and wash him there and [D7] give him his massageI can
32	[G7] see me now on [C] Christmas morning
33	[G7] see the flow on [C] Christmas morning [G7] creeping down the [C] stairsoh what
34	[D7] joy and what surprise when I [G] open up my eyes to see a
35	[A7] hippo hero [D7] standing thereI
36	[A7] hippo hero [b7] standing therei
37	[G] want a hippopotamus for [ ] Christma-as
38	[] Only a hippopotamus will [D7] do-o
39	[] No crocodiles no [] rhinoceroses
40	[A7] I only li-ike [D7] hippopotamuses and
41	[A7] <sup>2</sup> hippopota- [D7] <sup>2</sup> muses like me [G] too-oo [A7] <sup>2</sup> [D7] <sup>2</sup> [G] <sup>1</sup> [D7] <sup>1</sup> [G] <sup>SS</sup>
	First interest [21] masses and felton on [11] [21] [21] [21]







181124 2 Beat Chords Booth/Beale





```
[G][]
01
02
        [] Jingle bell [GM7] jingle bell [G6] jingle bell [GM7] ro-ock
03
        [G6] Jingle bells [G#dim7] swing and [Am7] jingle bells [D7] ri-ing
04
        [Am7] Snowin' and [D7] blowin' up [Am7] bushels of [D7] fu-un
05
        [Am7]...Now the [D7] jingle hop [D7aug] has be- [] gu-un
06
07
        [G] Jingle bell [GM7] jingle bell [G6] jingle bell [GM7] ro-ock
80
        [G6] Jingle bells [G#dim7] chime in [Am7] jingle bell [D7] ti-ime
09
        [Am7] Dancin' and [D7] prancin' in [Am7] Jingle Bell [D7] Squa-uare
10
        [Am7] in the [D7] frosty [G] ai-air []...What a
11
12
                [C] bri-ight [] time it's the [C#dim7] ri-ight [] ti-ime to
13
                [G] rock the [] night a- [] wa-ay []...Jingle
14
                [A7] be-ell [] time is a [] swe-ell [] ti-ime
                [D7]<sup>ss</sup> to go []<sup>ns</sup> gliding in a []<sup>ss</sup> one-horse []<sup>ns</sup> slei-eigh
15
16
17
        [G] Giddy-up [GM7] jingle horse [G6] pick up your [GM7] fee-eet
18
        [G6] Jingle a-[] round the [E7] clo-ock[]
19
        [C] Mix and [] mingle in a [Cm] jingling [] bea-eat
20
        [A7]...That's the [D7] jingle bell [G] ro-ock []
21
22
        [G][GM7][G6][GM7] [G6][G#dim7][Am7][D7] [Am7][D7][Am7][D7] [Am7][D7][G][] [...What a
23
24
                [C] bri-ight [] time it's the [C#dim7] ri-ight [] ti-ime to
25
                [G] rock the [] night a- [] wa-ay []...Jingle
26
                [A7] be-ell [] time is a [] swe-ell [] ti-ime
                [D7]<sup>SS</sup> to go []<sup>NS</sup> gliding in a []<sup>SS</sup> one-horse []<sup>NS</sup> slei-eigh
27
28
29
        [G] Giddy-up [GM7] jingle horse [G6] pick up your [GM7] fee-eet
30
        [G6] Jingle a- [] round the [E7] clo-ock []
31
        [C] Mix and [] mingle in a [Cm] jingling [] bea-eat
32
        [A7]...That's the [D7] jingle bell
33
        [A7]...That's the [D7] jingle bell
        [A7]...That's the [D7] jingle bell [G]<sup>1</sup> rock [F#]<sup>1</sup> [G]<sup>SS</sup> Play final chord 1/2-beat early
34
```



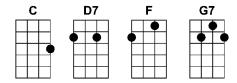
01

#### Page 22


# **■** Jingle Bells Hawaiian Style



181124 4 Beat Chords Pierpont/Reimer



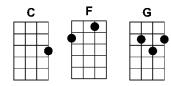
01	[C][F][G][C]
02	[] Dashing past the [] moo-oon [] slipping through the [F] sta-ars
03	[] Santa guides his [G7] sleighto the [] sound of steel gui- [C] ta-ars
04	[] Kanes and wa- [] hinesma- [] ma in her sa- [F] ro-ong
05	[] strum their uku- [G7] leles while they [] sing this Christmas [C] <sup>2</sup> song [G7] <sup>2</sup> Oh
06	
07	[C] Santa Clau-aus [ ] Santa Clau-aus [ ] come to Waiki- [ ] ki-i
80	[F] You will find our [C] fishing ne-ets [D7] hanging on palm [G7] tree-ees
09	[C] Santa Clau-aus [] Santa Clau-aus [] come to Kona [] too-oo
10	[F] We will leave some [C] pineapple and [G7] coconut for [C] you-ou
11	
12	[] Red and green point-[] settasmake an [] island Christmas [F] tree-ee
13	[] Frosty that old [G7] sandmandoes a [] hula by the [C] seaHa-
14	[] oles and Ha-[] waiiansat the [] yuletide luau [F] sayMe
15	[] le-kaliki [G7] maka in the [] true Hawaiian [C]² way [G7]² Oh
16	
17	[C] Santa Clau-aus [] Santa Clau-aus [] come to Waiki- [] ki-i
18	[F] You will find our [C] fishing net-es [D7] hanging on palm [G7] tree-ees
19	[C] Santa Clau-aus [ ] Santa Clau-aus [ ] come to Kona [ ] too-oo
20	[F] We will leave some [C] pineapple and [G7] coconut for [C] you-ou
21	
22	[ ][ ][ ][F] [ ][G7][ ][C] [ ][ ][ ][F] [ ][G7][ ][C] <sup>2</sup> [G7] <sup>2</sup> Oh
23	
24	[C] Santa Clau-aus [ ] Santa Clau-aus [ ] come to Waiki- [ ] ki-i
25	[F] You will find our [C] fishing ne-ets [D7] hanging on palm [G7] tree-ees
26	[C] Santa Clau-aus [] Santa Clau-aus [] come to Kona [] too-oo
27	[F] We will leave some [C] pineapple and [G7] coconut for [C] you-ou
28	
29	[] Red and green point-[] settasmake an [] Island Christmas [F] tree-ee
30	[] Frosty that old [G7] sandmandoes a [] hula by the [C] seaHa
31	[] oles and Ha- [] waiiansat the [] yuletide luau [F] sayMe
32	[] le-kaliki [G7] maka in the [] true Hawaiian [C]² way [G7]² Oh
33	
34	[C] Santa Clau-aus [] Santa Clau-aus [] come to Waiki- [] ki-i
35	[F] You will find our [C] fishing ne-ets [D7] hanging on palm [G7] tree-ees
36	[C] Santa Clau-aus [] Santa Clau-aus [] come to Kona [] too-oo
37	[F] We will leave some [C] pineapple and [G7] coconut for [C] youYes
38	[F] <sup>ss</sup> we will leave some [C] <sup>ss</sup> pineapple and [G7] <sup>ss</sup> coconut for [C] <sup>ss</sup> you




# **I** Joy To The World







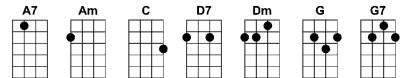
01	[F][G][C][ ] <sup>ss</sup>
02	[] Joy to the [] world the [G] Lord is [C] come Let
03	[F] earth re- [G] ceive her [C] king []Let
04	[] every [] heart pre- [] pare Him [] room and
05	Quietly [] Heaven and nature [] sing and [G] Heaven and nature [] sing and
06	[C] Heaven and [] Heaven and [G] nature [C] sing
07	
80	[F][G][C][ ] <sup>ss</sup>
09	[ ] Joy to the [ ] world the [G] Savior [C] reigns Let
10	[F] men their [G] songs em- [C] ploy []While
11	[C] fields and [] floods rocks [] hills and [] plains re-
12	Quietly [] peat the sounding [] joy re- [G] peat the sounding [] joy re-
13	[C] peat re- [ ] peat the [G] sounding [C] joy
14	
15	[F][G][C][ ] <sup>ss</sup>
16	[ ] No more let [ ] sins and [G] sorrows [C] grow Nor
17	[F] thorns in- [G] fest the [C] ground []He
18	[] comes to [] make His [] blessings [] flow far
19	Quietly [] as the curse is [] found far [G] as the curse is [] found far
20	[C] as far [] as the [G] curse is [C] found
21	
22	[F][G][C][ ] <sup>ss</sup>
23	[ ] He rules the [ ] world with <b>[G]</b> truth and <b>[C]</b> grace and
24	[F] makes the [G] nations [C] prove [ ]The
25	[] glories [] of his [] righteous- [] ness and
26	Quietly [] wonders of His [] love and [G] wonders of His [] love and
27	[C] wonders [] wonders [] <sup>2</sup> of [G] <sup>2</sup> His [C] <sup>ss</sup> love



## **■** Let it Snow



181124 2 Beat Chords Cahn/Styne



```
01
       [C][G7][C][]...Oh the
02
       [] weather out- [G7] side is [C] frightful []...but the
03
       [D7] fi-ire is [] so-o de- [G7] lightful []...and
04
       [Dm] since we've no [A7] place to [Dm] go-o [D7]...let it
05
       [G7] snow Let it [] snow Let it [C] sno-ow []...It
06
07
       [] doesn't show [G7] signs of [C] stoppin' []...and I
80
       [D7] brou-ought some [] co-orn for [G7] poppin' []...The
09
       [Dm] lights are turned [A7] way down [Dm] lo-ow [D7]...Let it
10
       [G7] snow Let it [] snow Let it [C] sno-ow []...When we
11
12
               [G] finally [] kiss good [] ni-ight []...how I'll
13
               [Am] hate going [D7] out in the [G] sto-orm []...but if
14
               [] you'll really [] hold me [] ti-ight []
               [A7] all the way [D7] home I'll be [G7] wa-arm []...Oh the
15
16
17
       [C] fire is [G7] slowly [C] dying []...and my
18
       [D7] dea-ear we're [] sti-ill good- [G7] bye-ing []...but as
19
       [Dm] long as you [A7] love me [Dm] so-o [D7]...let it
20
       [G7] snow Let it [] snow Let it [C] sno-ow []
21
22
       [][G7][C][]...but the
23
       [D7] fire is [] so de- [G7] lightful []
24
       [Dm][A7][Dm][D7]...Let it
25
       [G7] snow Let it [] snow Let it [C] sno-ow []
26
27
       [ ][G7][C][ ]...and I've
28
       [D7] bou-ought some [] co-orn for [G7] popping []
29
       [Dm] [A7] [Dm] [D7]...Let it
30
       [G7] snow Let it [] snow Let it [C] sno-ow []...When we
31
32
               [G] finally [] kiss good [] ni-ight []...how I'll
33
               [Am] hate going [D7] out in the [G] sto-orm []...but if
34
               [] you'll really [] hold me [] ti-ight []
35
               [A7] all the way [D7] home I'll be [G7] wa-arm []...Oh the
36
37
       [C] fire is [G7] slowly [C] dying []...and my
38
       [D7] dea-ear we're [] sti-ill good- [G7] bye-ing []...but as
39
       [Dm] long as you [A7] love me [Dm] so-o [D7]...let it
40
       [G7] snow Let it [] snow Let it [C] sno-ow []...Let it
41
       [Dm] sno-ow [] Let it [G7] sno-ow [] Let it
42
       [C] sno-ow [] []<sup>1</sup> [G7]<sup>1</sup> [C]<sup>ss</sup>
```

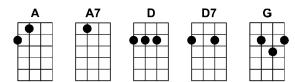
# Table of Contents

#### Page 25

# **I**□□ Little Drummer Boy



191128 2 Beat Chords Davis/Onorati/Simeone



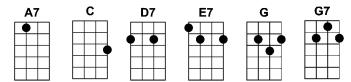
```
01
       [D][][][]
02
       [] Come []...they [] told [] me pa [G] rum pa pum [D] pum [][]
       []...A [] newborn [] King to [] see pa [G] rum pa pum [D] pum [][]
03
04
       [A]...Our [] finest [] gifts we [] bring pa [A7] rum pa pum [A] pum [][]
05
       []...To [] lay be- [D] fore the [] King pa
06
       [D7] rum pa pum [G] pum [] Rum pa pum [D] pum [] rum pa pum [A] pum [][]
       [D] So []...to [] honor [] Him pa [G] rum pa pum [D] pum [][]
07
80
       [A7] When we [D] come [][] [][][][]
09
10
       [] Li- [] ittle [] Ba- [] by pa- [G] rum pa pum [D] pum [][]
11
       []...l [] am a [] poor boy [] too pa [G] rum pa pum [D] pum [][]
12
       [A]...l [] have no [] gift to [] bring pa [A7] rum pa pum [A] pum [][]
13
       []...To [] lay be- [D] fore the [] King pa
14
       [D7] rum pa pum [G] pum [] Rum pa pum [D] pum [] rum pa pum [A] pum [][]
15
       [D] Shall []...l [] play for [] you pa [G] rum pa pum [D] pum [][]
16
       [A7] On my [D] drum [][] [][][][]
17
18
       [] Ma-[] ry [] nodd-[] ed pa-[G] rum pa pum [D] pum [][]
19
       []...The [] ox and [] lamb kept [] time pa [G] rum pa pum [D] pum [][]
20
       [A]...l [] played my [] drum for [] Him pa [A7] rum pa pum [A] pum [][]
21
       []...I [] played my [D] best for [] Him pa
22
       [D7] rum pa pum [G] pum [] Rum pa pum [D] pum [] rum pa pum [A] pum [][]
       [D] Then []...He [] smiled at [] me pa [G] rum pa pum [D] pum [][]
23
24
       [A7] Me and my [D] drum [][]
25
       [A7] Me and my [D] drum [][] []<sup>ss</sup>
```




# **■** Mele Kalikimaka



181124 4 Beat Chords Robert Anderson



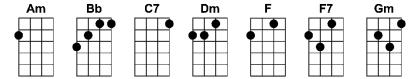
01	[A7][D7][G][ ]
02	[] Mele-e Kaliki- [] maka is the [] thi-ing to sa- [] a-ay on a
03	[ ] bri-ight Ha- [ ] waiian Christmas [D7] da-ay [ ]
04	[] That's the island [] greeting that we [] se-end to you- [] ou-ou from the
05	[] la-and whe-ere [] pa-alm tree-ees [G] swa-a- [] a-ay
06	
07	[G7] Here we know that [ ] Christmas will be [C]gree-een and [ ] bri-ight The
80	[E7] sun will shine by [ ] day and all the [A7]sta-ars by [D7] ni-ight
09	[G] Mele-e Kaliki- [ ] maka is Ha- [G7] waii-ii's [E7] wa-ay to
10	[A7] sa-ay Merry [D7] Christma-as to [G] you-ou [D7]
11	
12	[G] Mele-e Kaliki-[] maka is the [] thi-ing to sa-[] a-ay on a
13	[ ] bri-ight Ha- [ ] waiian Christmas [ <b>D7</b> ] da-ay [ ]
14	[] That's the island [] greeting that we [] se-end to you- [] ou-ou from the
15	[] la-and whe-ere [] pa-alm tree-ees [G] swa-a- [] a-ay
16	
17	[G7] Here we know that [] Christmas will be [C]gree-een and [] bri-ight The
18	[E7] sun will shine by [ ] day and all the [A7]sta-ars by [D7] ni-ight
19	[G] Mele Kaliki- [ ] maka is Ha- [G7] waii-ii's [E7] wa-ay to
20	[A7] sa-ay Merry [D7] Christma-as to [G] you-ou [D7]
21	
22	[G] Mele-e Kaliki-[] maka is the [] thi-ing to sa-[] a-ay on a
23	[ ] bri-ight Ha- [ ] waiian Christmas [ <b>D7</b> ] da-ay [ ]
24	[] That's the island [] greeting that we [] se-end to you- [] ou-ou from the
25	[] la-and whe-ere [] pa-alm tree-ees [G] swa-a- [] a-ay
26	
27	[G7] Here we know that [ ] Christmas will be [C]gree-een and [ ] bri-ight The
28	[E7] sun will shine by [ ] day and all the [A7]sta-ars by [D7] ni-ight
29	[G] Mele Kaliki- [ ] maka is Ha- [G7] waii-ii's [E7] wa-ay to
30	[A7] sa-ay Merry [D7] Christma-as a
31	[A7] very Merry [D7] Christma-as a
32	[A7] very very Merry Merry [D7] Christma-as to [G] you-ou [ ] <sup>ss</sup>




# **Ⅲ** Oh Holy Night



181124 6 Beat Chords Adolphe Adam



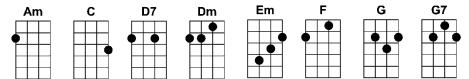
#### Sustain syllables throughout 00 01 02 [F][] [] Oh holy [] night The [Bb] stars are brightly [F] shi- [] ning It is the 03 04 [] night of the [C7] dear Savior's [F] birth [] [] Long lay the [] world in [Bb] sin and error [F] pi- [] ning 'til he ap-05 06 [Am] peared and the [E7] soul felt its [Am] worth []...A 07 80 [C7] thrill of [] hope The [F] weary world re- [] joices for 09 [C7] yonder [] breaks a [F] new and glorious [] morn' 10 [Dm] Fa-[] all on your [Am] knee-[] ees Oh [Gm] hea-[] ear the angel [Dm] voi-[] oices Oh 11 12 [F] ni- [C7] ight di- [F] vi- [Bb] ine Oh 13 [F] night [C7]...when Christ was [F] bo- [] orn Oh 14 [C7] ni- [] ight di- [F] vi- [Bb] ine Oh 15 [F] ni- [C7] ight Oh night di- [F] vine [] 16 17 [] Oh holy [] night The [Bb] stars are brightly [F] shi- [] ning It is the 18 [] night of the [C7] dear Savior's [F] birth [] 19 [] Long lay the [] world in [Bb] sin and error [F] pi- [] ning 'til he ap-20 [Am] peared and the [E7] soul felt its [Am] worth []...A 21 22 [C7] thrill of [] hope The [F] weary world re- [] joices for 23 [C7] yonder [] breaks a [F] new and glorious [] morn' 24 [Dm] Fa-[] all on your [Am] knee-[] ees Oh 25 [Gm] hea-[] ear the angel [Dm] voi-[] oices Oh 26 [F] ni- [C7] ight di- [F] vi- [Bb] ine Oh 27 [F] night [C7]...when Christ was [F] bo-[] orn Oh 28 [C7] ni- [] ight...Oh [F] ho- [Bb] oly [F] night Slowly [C7]...Oh night di- [F] ine []<sup>SS</sup> 29



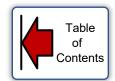
# ■ Rudolph The Red-Nosed Reindeer



181124 4 Beat Chords Johnny Marks



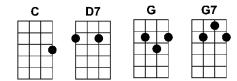
#### 01 Single-strum and speak 1st three lines 02 03 You know [F] Dasher and [Em] Dancer and [Dm] Prancer and [C] Vixen 04 [F] Comet and [Em] Cupid and [Dm] Donner and [C] Blitzen 05 [Am] But do you re- [] call...the most [D7] famous reindeer of [G7] all 06 07 [C] Rudolph the red-nosed [] reindeer [] had a very shiny [G7] nose 80 [] and if you every [] saw it [] you would even say it [C] glows 09 [] All of the other [] reindeer [] used to laugh and call her [G7] names [] They never let poor [] Rudolph [] play in any reindeer [C] games 10 11 12 [F] Then one foggy [C] Christmas eve [G7] Santa came to [C] say 13 [G] Rudolph with your [] nose so bright [D7] won't you guide my [G7] sleigh tonight 14 15 [C][][][G7] [][][C] [] Then how the reindeer [] loved him [] as they shouted out with [G7] glee 16 17 [] Rudolph the red-nosed [] reindeer [] you'll go down in histo- [C] ry...Yes [G7] you'll go down in [] histo- [C] y-y []<sup>1</sup> [G7]<sup>1</sup> [C]<sup>ss</sup> 18



# **I** Run Run Rudolph



191128 4 Beat Chords Marks/Brodie



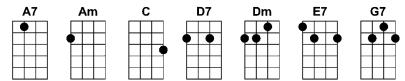
01	[G][ ][ ][G7]
02	[C] Out of all the reindeers [] you know you're the master [G] mind []
03	[D7] Run run Rudolph [C] Randolph ain't too far be- [G] hind [D7]
04	
05	[G] Run run Rudolph [ ] Santa's got to make it to [ ] town [G7]
06	[C] Santa make him hurry Tell him [ ] he can take the freeway [G] down [ ]
07	[D7] Run run Rudolph 'cause I'm [C] reelin' like a merry-go- [G] round []Said
80	
09	[G] Santa to a boy child [ ] What have you been longing [ ] for [G7]
10	[C] All I want for Christmas is a [ ] Rock and Roll electric gui- [G] tar [ ]And then a-
11	[D7] way went Rudolph a- [C] whizzing like a shooting [G] star [D7]
12	
13	[G] Run run Rudolph [] Santa's got to make it to [] town [G7]
14	[C] Santa make him hurry Tell him [ ] he can take the freeway [G] down [ ]
15	[D7] Run run Rudolph 'cause I'm [C] reelin' like a merry-go- [G] round []
16	
17	[G][ ][ ][G7]
18	
19	[G] Run run Rudolph [ ] Santa's got to make it to [ ] town [G7]
20	[C] Santa make him hurry Tell him [] he can take the freeway [G] down []
21	[D7] Run run Rudolph 'cause I'm [C] reelin' like a merry-go- [G] round []Said
22	
23	[G] Santa to a girl child [] What would please you most to [] get [G7]A
24	[C] little baby doll that can [] cry sleep drink and [G] wet []And then a-
25	[D7] way went Rudolph a [C] whizzing like a Sabre [G] jet []¹ []¹ NS [G7]SS

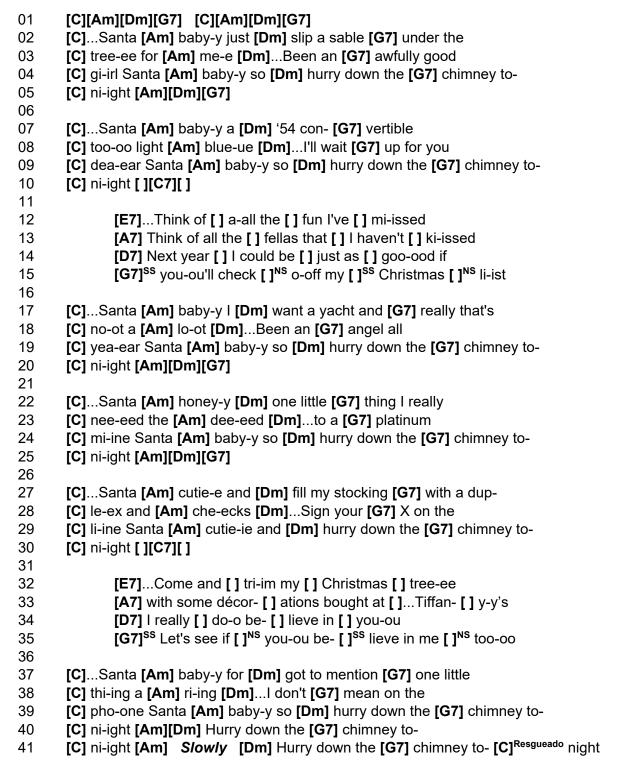


# **■** Santa Baby



181124 2 Beat Chords Javits/Springer





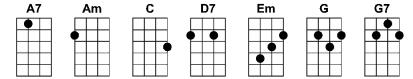





# **■** Santa Claus Is Coming to Town



181124 2 Beat Chords Coots/Gillespie



```
01
        [G][Em][Am][D7] [G][][][]...You
02
        [] better watch [] ou-out You [C] better not [] cry-y
03
        [G] Better not [] pout I'm [C] telling you [] why-y
04
        [G] Santa [Em] Claus is [Am] comin' [D7]...to
05
        [G] to-own [][][]...He's
06
07
        [] making a [] li-ist and [C] checking it [] twi-ice
80
        [G] Gonna find [] ou-out who's [C] naughty and [] ni-ice
09
        [G] Santa [Em] Claus is [Am] comin' [D7]...to
10
        [G] to-own [][][]...He
11
12
                [G7] sees you [] when you're [C] sleepin' []...He
13
                [G7] knows when [] you're a- [C] wa-ake []...He
14
                [A7] knows if [] you've been [D7] bad or [] good so be
                [A7]<sup>ss</sup> good for []<sup>ns</sup> goodness [D7]<sup>ss</sup> sa-ake []<sup>ns</sup> O-Oh you
15
16
17
        [G] better watch [] ou-out You [C] better not [] cry-y
18
        [G] Better not [] pout I'm [C] telling you [] why-y
19
        [G] Santa [Em] Claus is [Am] comin' [D7]...to
20
        [G] to-own [][][]...With
21
22
        [] little tin [] ho-orns and [C] little toy [] dru-ums
23
        [G] Rooty toot [] too-oots and [C] rummy tum [] tu-ums
24
        [G] Santa [Em] Claus is [Am] comin' [D7]...to
25
        [G] to-own [][][]...With
26
27
        [] curly head [] do-olls that [C] toddle and [] coo-oo
        [G] elephants [] boats and [C] kiddie cars [] too-oo
28
29
        [G] Santa [Em] Claus is [Am] comin' [D7]...to
30
        [G] to-own [][][]...The
31
32
                [G7] kids in [] girl and [C] boy land []...will
33
                [G7] have a [] jubi- [C] lee-ee []...They're
34
                [A7] gonna [] build a [D7] toyland []...all a-
                [A7]<sup>SS</sup> round the []<sup>NS</sup> Christmas [D7]<sup>SS</sup> tree-ee []<sup>NS</sup> So-o you
35
36
37
        [G] better watch [] ou-out You [C] better not [] cry-y
38
        [G] Better not [] pout I'm [C] telling you [] why-y
39
        [G] Santa [Em] Claus is [Am] comin' [D7]...to
40
        [G] to-own [ ][ ][ ]
41
        [] Santa [Em] Claus is [Am] comin' [D7]...to
42
        [G] to-own [] []<sup>1</sup> [D7]<sup>1</sup> [G]<sup>ss</sup>
```

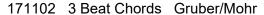


34

35

#### Page 32

# **I** Silent Night





```
01
       [G][D7][G][]
02
       [] Si-ilent [] ni-ight [] Ho-oly [] ni-ight
03
       [D] A-all is [] ca-alm [G] a-all is [] bri-ight
04
       [C] Rou-ound yon [] vi-irgin [G] mo-other and [] chi-ild
05
       [C] Ho-oly [] i-infant so [G] te-ender and [] mi-ild
06
       [D] Slee-eep in [D7] hea-eavenly [G] pea-ea-[] ea-eace
07
       [] Slee-eep in [D7] hea-eavenly [G] pea-eace [D7]
80
09
       [G] Si-ilent [] ni-ight [] Ho-oly [] ni-ight
10
       [D] So-on of [] Go-od [G] lo-ove's pure [] li-ight
11
       [C] Ra-adiant [] bea-eams from [G] thy-y holy [] fa-ace
12
       [C] Wi-ith the [] da-awn of re- [G] dee-eeming [] gra-ace
13
       [D] Je-esus [D7] Lo-ord at thy [G] bi-i- [] i-irth
14
       [] Je-esus [D7] Lo-ord at thy [G] bi-irth [D7]
15
16
       [G] Si-ilent [] ni-ight [] Ho-oly [] ni-ight
17
       [D] She-epherds [] qua-uake [G] a-at the [] si-ight
18
       [C] Glo-ories [] strea-eam from [G] hea-eaven a- [] fa-ar
19
       [C] Hea-eavenly [] ho-osts sing [G] Ha-allelu-[] ja-ah
20
       [D] Chri-ist the [D7] Sa-avior is [G] bo-o-[] o-orn
       [] Chri-ist the [D7] Sa-avior is [G] bo-orn [D7]
21
22
23
       [G] Sti-ille [] Na-acht [] hei-eilige [] Na-acht
24
       [D] A-alles [] schlä-äft [G] ei-einsam [] wa-acht
25
       [C] Nu-ur das [] trau-aute hoch [G] hei-eilige [] Paa-aar
26
       [C] Ho-older [] Kna-abe im [G] lo-ockigen [] Haa-aar
27
       [D] Schla-af in [D7] hi-immlischer [G] Ru-u- [] u-uh
28
       [] Schla-af in [D7] hi-immlischer [G] Ru-uh [D7]
29
30
       [G] Si-ilent [] ni-ight [] Ho-oly [] ni-ight
31
       [D] A-all is [] ca-alm [G] a-all is [] bri-ight
32
       [C] Rou-ound yon [] vi-irgin [G] mo-other and [] chi-ild
33
       [C] Ho-oly [] i-infant so [G] te-ender and [] mi-ild
```

[D] Slee-eep in [D7] hea-eavenly [G] pea-ea- [] ea-eace

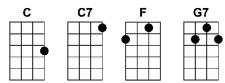
Slowly [] Slee-eep in [D7] hea-eavenly [G] pea-eace [] ss




# ■ Silent Night All Day Long



171102 3 Beat Chords John Prine



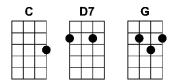
01	[F][C][G7][C][ ]There's a
02	[] pine tree-ee in a [] windo-ow in a [] house on a [G7] hi-ill []with a
03	[] tree to-op [] ange-el sitting [] perfe-ectly [C] sti-ill []She's
04	[] watchi-ing the [] shoppe-ers [C7] walk throu-ough the [F] sno-ow []with their
05	[ ] arms fu-ull of [C] treasu-ures and [G7] hearts a-all a- [C] glo-ow [ ]We
06	
07	[F] held ha-ands and [ ] sta-ared at the [ ] lights on the [C] tree-ee [ ]as if
80	[] Christma-as was in- [] vente-ed just for [] you and for [G7] me-e []When the
09	[C] ange-el on the [ ] treeto-op re- [C7] queste-ed a [F] so-ong [ ]we sang
10	[ ] Si-ilent [C] Ni-ight [G7] a-all day [C] lo-ong [ ]There's a
11	
12	[] family-y that's [] gatheri-ing in [] some living [G7] roo-oom []
13	[] Dinne-er on the [] table-e that's been [] cooki-ing since [C] noo-oon []The
14	[] stocki-ings on the [] mantle-e are [C7] hangi-ing with [F] ca-are []while
15	[] e-every [C] body-y is [G7] saying their [C] pra-ayers []We
16	
17	[F] held ha-ands and [ ] sta-ared at the [ ] lights on the [C] tree-ee [ ]as if
18	[] Christma-as was in- [] vente-ed just for [] you and for [G7] me-e []When the
19	[C] ange-el on the [] treeto-op re- [C7] queste-ed a [F] so-ong []we sang
20	[ ] Si-ilent [C] Ni-ight [G7] a-all day [C] lo-ong [ ]
21	
22	[F][C][G7][C][ ]There's a
23	
24	[] room ou-out there [] somewhe-ere with a [] woma-an in a [G7] chai-air []with
25	[] memorie-es of [] childhoo-ood still [] lingering [C] the-ere []How
26	[] pretty-y the [] pape-er the [C7] lights a-and the [F] sno-ow []How
27	[] preciou-ious those [C] memorie-es of [G7] long long a- [C] go-o []We
28	
29	[F] held ha-ands and [] sta-ared at the [] lights on the [C] tree-ee []as if
30	[] Christma-as was in- [] vente-ed just for [] you and for [G7] me-e []When the
31	[C] ange-el on the [] treeto-op re- [C7] queste-ed a [F] so-ong []we sang
32	[] Si-ilent [C] Ni-ight [G7] a-all day [C] lo-ong []When the
33	[F] ange-el on the [] treeto-op re- [] queste-ed a [C] so-ong []we sang
34	Slowly [] Si-ilent [] Ni-ight [G7] a-all day [C] lo-ong [] <sup>ss</sup>

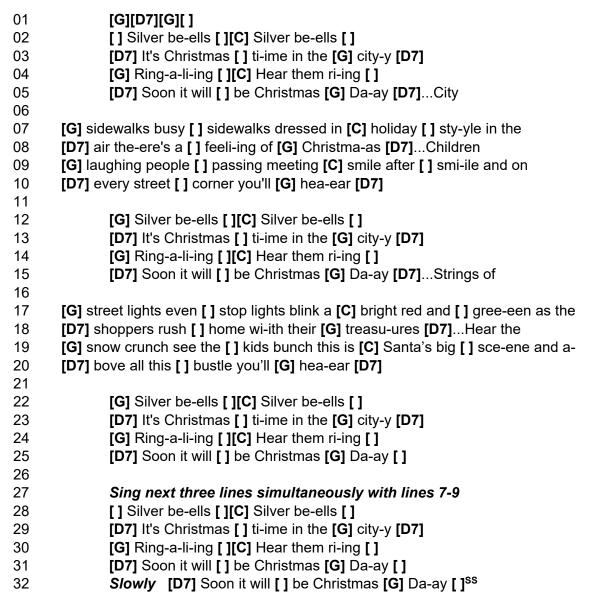


## **I** Silver Bells



171102 3 Beat Chords Evans/Livingston



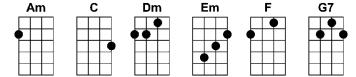




# III Sleigh Ride



171102 2 Beat Chords Anderson/Parish



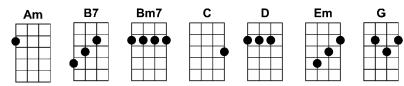
01	[C][Am][Dm][G7] [C][Am][Dm][G7]
02	ICI Ding a [Amilling a ling a [Dun] ding dang [C7] di ing
03 04	[C]Ring a [Am] ling a ling a [Dm] ding dong [G7] di-ing [C]Ring a [Am] ling a ling a [Dm] ding dong [G7] di-ing
05	[C]Ring a [Am] ling a ling a [Dm] ding dong [G7] di-ing
06	[C]Ring a [Am] ling a ling a [Dm] ding dong [G7] di-ing
07	[F][ ][Em][ ] [Dm] <sup>ss</sup> [ ] <sup>ss</sup> [G7] <sup>ss</sup> Just [ ] <sup>ss</sup> hear those
08	thitianiti famili to it meastly measures
09	[C] sleigh bells [Am] jingling [Dm] ring ting [G7] ting a ling
10	[C] too-oo [Am][Dm]Come [G7] on it's
11	[C] lovely [Am] weather for a [Dm] sleigh ride to- [G7] gether with
12	[C] you-ou [Am][Dm]Out- [G7] side the
13	[C] snow is [Am] falling and [Dm] friends are [G7] calling Yoo-
14	[C] hoo-oo [Am][Dm]Come [G7] on it's
15	[C] lovely [Am] weather for a [Dm] sleigh ride [G7] together
16	[C] you-ou [Am][Dm][G7]
17	
18	[C]Ring a [Am] ling a ling a [Dm] ding dong [G7] di-ing
19	[C]Ring a [Am] ling a ling a [Dm] ding dong [G7] di-ing
20	[C]Ring a [Am] ling a ling a [Dm] ding dong [G7] di-ing
21	[C]Ring a [Am] ling a ling a [Dm] ding dong [G7] di-ing
22 23	[F][ ][Em][ ] [Dm] <sup>ss</sup> [ ] <sup>ss</sup> [G7] <sup>ss</sup> Our [ ] <sup>ns</sup> cheeks are
23 24	[C] nice and [Am] rosy and [Dm] comfy [G7] cozy are
25	[C] we-e [Am][Dm]We're [G7] snuggled
26	[C] up to- [Am] gether like two [Dm] birds of a [G7] feather would
27	[C] be-e [Am][Dm]Let's [G7] take that
28	[C] road be- [Am] fore us and [Dm] sing a [G7] chorus or
29	[C] two-o [Am][Dm]Come [G7] on it's
30	[C] lovely [Am] weather for a [Dm] sleigh ride [G7] together with
31	[C] you-ou [Am][Dm][G7]
32	
33	Repeat lines 3 to 31
34	
35	[C]Ring a [Am] ling a ling a [Dm] ding dong [G7] di-ing
36	[C]Ring a [Am] ling a ling a [Dm] di-i- [] i-ing
37	[G7] do-o- [ ] o-ong [C] di-i- [ ] i-ing [ ]¹ [G7]¹ [C] <sup>ss</sup>




# ■ Song for a Winter's Night



181124 4 Beat Chords Gordon Lightfoot



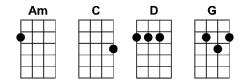
01 02	[G][D][G][D] [G]The lamp is [D] burnin' low up- [Em] on my table [C] to-op
03	[G]The snow is [D] so-oftly [G] fa-alli-ing [D]
04	[G]The air is [D] still within the [Em] silence of my [C] roo-oom
05	[G]I hear your [D] voi-oice softly [G] calli-ing []
06	
07	[]If I could [D] o-only [C] ha-ave you [D] nea-ear
08	[Bm7]to breathe a [Em] si-igh or [Am] two-o [D]
09	[G]I would be [D] happy just to [Em] hold the hands I [C] lo-ove
10	[G]upon this [D] winter night with [G] you-ou [D]
11	[-]
12	[G]The smoke is [D] rising in the [Em] shadows over- [C] hea-ead
13	[G]My glass is [D] a-almost [G] empty-y [D]
14	[G]l read a- [D] gain between the [Em] lines upon each [C] pa-age
15	[G]the words of [D] lo-ove you [G] sent me-e []
16	
17	[]If I could [D] kno-ow with- [C] i-in my [D] hea-eart
18	[Bm7]that you were [Em] lo-onely [Am] too-oo [D]
19	[G]I would be [D] happy just to [Em] hold the hands I [C] lo-ove
20	[G]upon this [D] winter night with [G] you-ou [D]
21	
22	[G]The fire is [D] dying now my [Em] lamp is growing [C] di-im
23	[G]The shades of [D] ni-ight are [G] lifti-in' [D]
24	[G]The morning [D] li-ight steals a- [Em] cross my window [C] pa-ane
25	[G]where webs of [D] sno-ow are [G] drifti-in' []
26	
27	[ ]If I could [D] o-only [C] ha-ave you [D] nea-ear
28	[Bm7]to breathe a [Em] si-igh or [Am] two-o [D]
29	[G]I would be [D] happy just to [Em] hold the hands I [C] lo-ove
30	[G]upon this [D] winter night with [B7] you-ou [Em]
31	<b>[C]</b> and to be <b>[D]</b> once again with <b>[G]</b> you-ou <b>[</b> ] <sup>ss</sup>



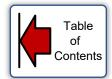
# **I** Suzy Snowflake



171102 4 Beat Chords Bennett/Tepper



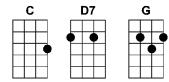
01	[Am][G][C] <sup>2</sup> [D] <sup>2</sup> [G]
02	[] He-ere co-omes [] Suzy Snowflake [C] dressed in a snow-white [D] go-own
03	[Am] Tap tap tapping at your [G] window pa-ane to
04	[C] <sup>2</sup> tell you [D] <sup>2</sup> she's in [G] to-own
05	
06	[] He-ere co-omes [] Suzy Snowflake [C] Soon you will hear her [D] sa-ay
07	[Am] Come out ev'ryone and [G] play with me-e I
08 09	[C] <sup>2</sup> haven't [D] <sup>2</sup> long to [G] sta-ay
10	[C] If you want to make a [ ] sno-owma-an
11	[G] I'll help you make one [ ] one two three-ee
12	[C] If you want to take a [ ] slei-eigh ri-ide [D] <sup>ss</sup> WHEEE The ride's on [ ] <sup>ss</sup> me-e
13	
14	[G] He-ere co-omes [] Suzy Snowflake [C] look at her tumblin' [D] do-own
15	[Am] Bringing joy to every [G] girl and bo-oy
16	[C] <sup>2</sup> Suzy's [D] <sup>2</sup> come to [G] to-own
17	
18	[C] If you want to make a [ ] sno-owma-an
19	[G] I'll help you make one [ ] one two three-ee
20	<b>[C]</b> If you want to take a <b>[</b> ] slei-eigh ri-ide <b>[D]</b> <sup>ss</sup> WHEEE The ride's on <b>[</b> ] <sup>ss</sup> me-e
21	
22	[G] He-ere co-omes [] Suzy Snowflake [C] look at her tumblin' [D] do-own
23	[Am] Bringing joy to every [G] girl and bo-oy
24	[C] <sup>2</sup> Suzy's [D] <sup>2</sup> come to [G] to-own
25	[C] <sup>2</sup> Suzy's [D] <sup>2</sup> come to [G] to-own
26	[C] <sup>2</sup> Suzy's [D] <sup>2</sup> come to [G] to-own [] <sup>SS</sup>



# ■ Up on the Housetop



171102 2 Beat Chords Benjamin Hanby



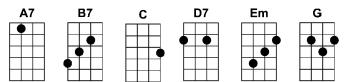
01	[G][D7][G][ ]
02	[] Up on the [] housetop [] reindeer [] pa-aws
03	[C] Out jumps [G] good old [D7] Santa [ ] Clau-aus
04	[G] Down thru the [] chimney with [] lots of [] to-oys
05	[C] all for the [G] little ones [D7] Christmas [G] jo-oys
06	
07	[C] Ho Ho [ ] Ho-o [G] who wouldn't [ ] go-o
80	[ <b>D7</b> ] Ho Ho [ ] Ho-o [ <b>G</b> ] who wouldn't [ ] go-o
09	[ ] Up on the [ ] housetop <b>[C]</b> click click [ ] <sup>ss</sup> click
10	[G] Down thru the [] chimney with [D7] old Saint [G] Ni-ick [][]
11	
12	[] First comes the [] stocking of [] little [] Ne-ell
13	[C] Oh dear [G] Santa [D7] fill it [ ] we-ell
14	[G] Give her a [] dolly that [] laughs and [] crie-ies
15	[C] one that will [G] open and [D7] shut her [G] e-eyes
16	
17	[C] Ho Ho [] Ho-o [G] who wouldn't [] go-o
18	[ <b>D7</b> ] Ho Ho [ ] Ho-o [ <b>G</b> ] who wouldn't [ ] go-o
19	[ ] Up on the [ ] housetop [C] click click [ ] <sup>ss</sup> click
20	[G] Down thru the [] chimney with [D7] old Saint [G] Ni-ick [][]
21	
22	[ ][ ][ ][ ] [C][G][D7][ ] [G][ ][ ][ ] [C][G][D7][G]
23	
24	[C] Ho Ho [] Ho-o [G] who wouldn't [] go-o
25	[ <b>D7</b> ] Ho Ho [ ] Ho-o [ <b>G</b> ] who wouldn't [ ] go-o
26	[ ] Up on the [ ] housetop [C] click click [ ] <sup>ss</sup> click
27	[G] Down thru the [] chimney with [D7] old Saint [G] Ni-ick [][]
28	
29	[] Look in the [] stockings of [] little [] Wi-ill
30	[C] Oh just [G] see what a [D7] glorious [ ] fi-ill
31	[G] Here is a [ ] hammer and [ ] lots of [ ] ta-acks
32	[C] whistle and [G] ball and a [D7] whip that [G] cra-acks
33	
34	[C] Ho Ho [ ] Ho-o [G] who wouldn't [ ] go-o
35	[ <b>D7</b> ] Ho Ho [ ] Ho-o [ <b>G</b> ] who wouldn't [ ] go-o
36	[] Up on the [] housetop, <b>[C]</b> click click [] <sup>ss</sup> click
37	[G] Down thru the [] chimney with [D7] old Saint [G] Ni-ick
38	
39	[C] Ho Ho [] Ho-o [G] who wouldn't [] go-o
40	[ <b>D7</b> ] Ho Ho [ ] Ho-o [ <b>G</b> ] who wouldn't [ ] go-o
41	[ ] Up on the [ ] housetop <b>[C]</b> click click [ ] <sup>ss</sup> click
42	<b>[G]</b> Down thru the <b>[ ]</b> chimney with <b>[D7]</b> old Saint <b>[G]</b> <sup>ss</sup> Nick



# **■** We Three Kings



181124 3 Beat Chords John Hopkins Jr



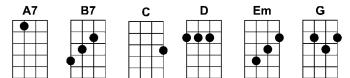
01	
02	[Em] We three [ ] kings of [B7] orient [Em] are
03	[] bearing [] gifts we [B7] travers a- [Em] far
04	[] Field and [D7] fountain [G] moore and [] mountain
05	[Am] following [B7] yonder [Em] star [ ][D7] O-o- [ ] o-oh
06	
07	[G] Star of [ ] wonder [C] star of [G] night
80	[ ] Star of [ ] royal [C] beauty [G] bright
09	[Em] Westward [D7] leading [C] still pro- [D7] ceeding
10	[G] guide us [] to thy [C] perfect [G] light []
11	
12	[Em] Born a [ ] King on [B7] Bethlehem's [Em] plain
13	[ ] Gold I [ ] bring to [B7] crown Him a- [Em] gain
14	[] King for- [D7] ever [G] ceasing [] never
15	[Am] Over us [B7] all to [Em] reign [ ]
16	
17	[] Frankin- [] cense to [B7] offer have [Em] I
18	[ ] Incense [ ] owns a [B7] Deity [Em] nigh
19	[ ] Prayer and [D7] praising [G] voices [ ] raising
20	[Am] Worshiping [B7] God on [Em] high [][D7] O-o-[] o-oh
21	
22	[G] Star of [ ] wonder [C] star of [G] night
23	[ ] Star of [ ] royal [ <b>C</b> ] beauty [ <b>G</b> ] bright
24	[Em] Westward [D7] leading [C] still pro- [D7] ceeding
25	[G] guide us [] to thy [C] perfect [G] light []
26	
27	[Em] Myrrh is [] mine Its [B7] bitter per- [Em] fume
28	[] Breathes a [] life of [B7] gathering [Em] gloom
29	[] Sorrow [D7] sighing [G] bleeding [] dying
30	[Am] Sealed in the [B7] stone cold [Em] tomb [ ]
31	
32	[] Glorious [] now be- [B7] hold Him a- [Em] rise
33	[] King and [] God and [B7] sa-acri- [Em] fice
34	[] Alle- [D7] luia [G] Alle- [] luia
35	[Am] Sounds through the [B7] earth and [Em] skies [][D7] O-o-[] o-oh
36	
37	[G] Star of [] wonder [C] star of [G] night
38	[] Star of [] royal [C] beauty [G] bright
39	[Em] Westward [D7] leading [C] still pro- [D7] ceeding
40	[G] guide us [] to thy [C] perfect [G] light
41	[Em] Westward [D7] leading [C] still pro- [D7] ceeding
42	Slowly [G] guide us [] to thy [C] perfect [G] <sup>ss</sup> light




# **■** We Wish You a Merry Christmas



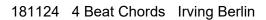
181124 3 Beat Chords Traditional English Carol



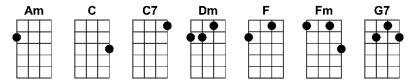
01	[G][ ]We
02	[ ] wish you a Merry [C] Christmas We [A7] wish you a Merry [D] Christmas We
03 04	[B7] wish you a Merry [Em] Christmas and a [C] Happy New [G] YearGood
0 <del>4</del> 05	[ ] tidings we [D] bring to [A7] you and your [D] kingood
06	[G] tidings for [D] Christmas and a [C] Happy New [G] YearOh
07	
80	[ ] bring us a figgy [C] pudding Oh [A7] bring us a figgy [D] pudding Oh
09	[B7] bring us a figgy [Em] pudding and a [C] cup of good [G] cheerGood
10	
11	[] tidings we [D] bring to [A7] you and your [D] kingood
12	[G] tidings for [D] Christmas and a [C] Happy New [G] YearWe
13 14	[] won't go until we [C] get some We [A7] won't go until we [D] get some We
15	[B7] won't go until we [Em] get some so [C] bring some out [G] hereGood
16	[57] Wen't go and we [511] got boine so [5] bring some sat [5] hereeosa
17	[] tidings we [D] bring to [A7] you and your [D] kingood
18	[G] tidings for [D] Christmas and a [C] Happy New [G] Year
19	
20	[ ][C][A7][D] [B7][Em][C][G]Good
21	F.1 At the case of FD1 being a 4- FA 71 case and case of FD1 big second
22 23	[ ] tidings we [D] bring to [A7] you and your [D] kingood
23 24	[G] tidings for [D] Christmas and a [C] Happy New [G] YearWe
25	[ ] wish you a Merry [C] Christmas We [A7] wish you a Merry [D] Christmas We
26	[B7] wish you a Merry [Em] Christmas and a [C] Happy New [G] YearGood
27	
28	[] tidings we [D] bring to [A7] you and your [D] kingood
29	[G] tidings for [D] Christmas and a Slowly [C] <sup>2</sup> Happy [D] <sup>1</sup> New [G] <sup>Resqueado</sup> Year




# **■** White Christmas







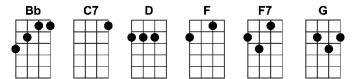
01	[C][G7][C][G7]
02	[C] I-I'm [Am] dreaming of a [Dm] whi-ite [G7] Christma-as
03	[F]just like the [G7] ones I used to [C] kno-ow [G7]where the
04	[C] tree-ee to-ops [C7] gliste-en and [F] chi-ildre-en [Fm] liste-en to
05	[C] hea-ear [Am] sleigh bells in the [Dm] sno-ow [G7]
06	
07	[C] I-I'm [Am] dreaming of a [Dm] whi-ite [G7] Christma-as
80	[F]with every [G7] Christmas card I [C] wri-ite [G7]May your
09	[C] da-ays be-e [C7] merry-y and [F] bri-i- [Fm] i-ight and may
10	[C] a-all you-our [G7] Chri-istmases be [C] whi-ite [G7]
11	
12	[C][Am][Dm][G7] [F][G7][C][G7] [C][C7][F][Fm] [C][G7][C][G7]
13	
14	[C] I-I'm [Am] dreaming of a [Dm] whi-ite [G7] Christma-as
15	[F]just like the [G7] ones I used to [C] kno-ow [G7]where the
16	[C] tree-ee to-ops [C7] gliste-en and [F] chi-ildre-en [Fm] liste-en to
17	[C] hea-ear [Am] sleigh bells in the [Dm] sno-ow [G7]
18	
19	[C] I-I'm [Am] dreaming of a [Dm] whi-ite [G7] Christma-as
20	[F]with every [G7] Christmas card I [C] wri-ite [G7]May your
21	[C] da-ays be-e [C7] merry-y and [F] bri-i- [Fm] i-ight and may
22	[C] a-all you-our [G7] Chri-istmases be [C] whi-ite [] Slowly May your
23	[C] da-ays be-e [C7] merry-y and [F] bri-i- [Fm] <sup>ss</sup> i-ight and may
24	[C] a-all you-our [G7] Chri-istmases be [C] <sup>ss</sup> whi-ite



# **■** Winter Wonderland



171102 2 Beat Chords Bernard/Smith



```
01
       [Bb][F7][Bb][]...Sleigh bells
02
       [] ri-i-[] ing are you [] listening []...In the
03
       [F7] la-a-[] ane snow is [] glistening []...a
04
       [] beautiful [] si-ight we're [] happy to- [] ni-ight
05
       [C7] walking in a [F7] winter wonder- [Bb] la-and []...Gone a-
06
07
       [] wa-a-[] ay is the [] blue bird []...Here to
80
       [F7] sta-a-[] ay is a [] new bird []...He
09
       [] sings a love [] so-ong as [] we go a- [] lo-ong
10
       [C7] walking in a [F7] winter wonder- [Bb] la-and []
11
12
               [D] In the meadow [G] we can build a [D] snowman [G]
13
               [D] and pretend that [G] he is Parson [D] Bro-own []
14
               [F] He'll say Are you [Bb] married we'll say [F] No man []...but
15
               [] you can do the [C7] job when you're in [F] to-o- [F7] own Later
16
17
       [Bb] o-o-[] on we'll con-[] spire[]...as we
18
       [F7] drea-ea-[] eam by the [] fire []...to
19
       [] face una-[] frai-aid the [] plans that we've [] ma-ade
20
       [C7] walking in a [F7] winter wonder- [Bb] la-and []
21
22
       [][][][][][F7][][][][][][][][C7][F7][Bb][]
23
24
               [D] In the meadow [G] we can build a [D] snowman [G]
25
               [D] and pretend that [G] he is Parson [D] Bro-own []
26
               [F] He'll say Are you [Bb] married we'll say [F] No man []...but
27
               [] you can do the [C7] job when you're in [F] to-o- [F7] own Later
28
29
       [Bb] o-o-[] on we'll con-[] spire[]...as we
30
       [F7] drea-ea-[] eam by the [] fire []...to
       [] face una-[] frai-aid the [] plans that we've [] ma-ade
31
32
       [C7] walking in a [F7] winter wonder- [Bb] la-and [ ] [ ]<sup>1</sup> [F7]<sup>1</sup> [Bb]<sup>ss</sup>
```